Ultra™ High Efficiency Condensing Tankless Water Heaters



Ruud *Ultra*™ RUTGH is a series of High-Efficiency Condensing Tankless Gas Water Heaters designed for continuous hot water

Efficiency

• Up to .93 UEF with stainless steel condensing heat exchanger

Easy Installation and Service

- NEW! 2" venting connections
- NEW! Vent up to 150 ft with 3" PVC and 60 ft with 2" PVC
- Built-in condensate neutralizer
- 1/2" Gas line compatibility up to 24 ft.1
- Exclusive! Maintenance Notice
 Setting Alerts homeowner, after 500 hours of use, to call for service (optional)
- Self-diagnostic system for easy installation and service
- High-altitude capability up to 8,400 ft. elevation above sea level²
- Digital remote control now pre-wired!
 10 ft. of thermostat wire included shows temperature setting and service codes
- Requires 120V power supply

Performance

- Industry Leading! Low Flow Activation – Minimum flow rate of .26 GPM and minimum activation flow rate of .40 GPM ensures hot water even in low demand situations
- Recirculation Pump Kit-Ready Providing faster hot water at the tap and savings of up to 12,000 gallons water/year³
- Exclusive! Hot Start Programming Minimizes cold water bursts by staying in ready-fire state for back-to-back hot water needs

Technology

- EcoNet® Enabled all Tankless products from 2010 to present can connect to EcoNet mobile app via Tankless EcoNet Accessory Kit (REWRA630TWH)
- For higher demand applications, easily link multiple tankless units to operate as one system:
 - 2 Units: EZ Link cable
 - Up to 6 units: MIC-6 Control Board
 - Up to 20 units: MIC-185 plus MICS-180 manifold control assembly

Environmentally Friendly

- Low Emissions Ultra low NOx burner meets SCAQMD rule 1146.2 requirements
- Exclusive! Water Savings Setting Save up to 1,100 gallons water/year⁴ by reducing flow at the tap until set temperature is achieved (optional)

Safety

- Exclusive! Overheat film wrap prevents dangerous temperatures and provides industry best side-to-side clearance of 1/2 inch
- Industry Best! Freeze protection to -30°F

Warranty

12-Year heat exchanger – residential,
 5-year heat exchanger – commercial,
 5-year parts and 1-year labor

See Warranty Certificate for complete information

Based on Ruud testing of 1/2" gas line with gas supply of 7" w.c. up to 24'; Installation conditions vary; Consult the Ruud" Use and Care Manual, the Ruud" Gas Pionig Facts brochure (TKF-GF-12), the National Fuel Gas Code (NFPA 4, ANSI 2223.1), and any other local gas codes when installing a Ruud Tankless Water Heats.



RUTGH-95DVLN-2 RUTGH-95XLN-2

Indoor Direct Vent

Outdoor

11,000-199,900 BTU/h Natural and LP Gas

Swap N for P in model number for LP model

Maximum Water Temperature is 140° F (for applications requiring up to 185° F, see Ruud Commercial Tankless options)















O Fooblation)

Contact customer service for exact altitude rating for

³Pump kit designed for single unit applications only. ⁴Savings based on DOE test procedures.

Ruud Tankless Water Heater with EcoNet® WiFi Included

Shares all efficiency, performance, technology, warranty and safety values as standard models, with added WiFi capability.

Smart Home Features

- Water leak detection alert and system shut off (indoor models only) – may qualify for insurance discounts
- Mobile alerts for notifications/maintenance reminders
- Mobile gas and water usage reports
- Integration with smart home systems

Product Includes

- Factory-installed translator
- Leak detection cable (for indoor models)
- Wi-Fi Module, connection cable and power cord

App available free in App Store and Google Play for Android







Indoor Direct Vent with EcoNet® 11,000-199,900 BTU/h Only (Outdoor model

also available)

RUTGH-95DVELN-2

Ultra™ High Efficiency Condensing Tankless Water Heaters



Ruud *Ultra*™ Specifications

DESCRIPTION				FEATURES					ROUGHING IN DIMENSIONS (SHOWN IN INCHES)							ENERGY INFO.
MODEL	GAS INPUT		NUMBER OF	ТЕМР.	MIN. FLOW/ ACTIVATION	GPM @ 67° RISE	GPM @45° RISE	MAX.	CONNECTION					VENT	SHIP WEIGHT	UNIFORM ENERGY FACTOR
NUMBER	BTU/H	TYPE	BATHROOMS*	RANGE	GPM	MAX.	MAX.	GPM	WATER	GAS	HEIGHT	WIDTH	DEPTH	DIAM.	(LBS.)	(UEF)
RUTGH-95DVLN-2	11,000- 199,900	Indoor Direct Vent	4	85° to 140° F	0.26/0.40	5.7	8.5	9.5	3/4	3/4	27-1/2	18-1/2	9-3/4	2" or 3" PVC 2-Pipe	82	0.93
RUTGH-95DVELN-2 (EcoNet® Included)	11,000- 199,900	Indoor Direct Vent	4	85° to 140° F	0.26/0.40	5.7	8.5	9.5	3/4	3/4	27-1/2	18-1/2	9-3/4	2" or 3" PVC 2-Pipe	82	0.93
RUTGH-95XLN-2	11,000- 199,900	Outdoor	4	85° to 140° F	0.26/0.40	5.6	8.5	9.5	3/4	3/4	27-1/2	18-1/2	9-3/4	N/A	82	0.93
RUTGH-95XELN-2 (EcoNet® Included)	11,000- 199,900	Outdoor	4	85° to 140° F	0.26/0.40	5.6	8.5	9.5	3/4	3/4	27-1/2	18-1/2	9-3/4	N/A	82	0.93
RUTGH-90DVLN-2	11,000- 180,000	Indoor Direct Vent	3 - 4	85° to 140° F	0.26/0.40	5.2	7.7	9.0	3/4	3/4	27-1/2	18-1/2	9-3/4	2" or 3" PVC 2-Pipe	82	0.93
RUTGH-90XLN-2	11,000- 180,000	Outdoor	3 - 4	85° to 140° F	0.26/0.40	5.2	7.7	9.0	3/4	3/4	27-1/2	18-1/2	9-3/4	N/A	82	0.93
RUTGH-84DVLN-2	11,000- 157,000	Indoor Direct Vent	3	85° to 140° F	0.26/0.40	4.6	6.7	8.4	3/4	3/4	27-1/2	18-1/2	9-3/4	2" or 3" PVC 2-Pipe	82	0.93
RUTGH-84XLN-2	11,000- 157,000	Outdoor	3	85° to 140° F	0.26/0.40	4.5	6.7	8.4	3/4	3/4	27-1/2	18-1/2	9-3/4	N/A	82	0.93
RUTGH-68DVLN-2	11,000- 120,000	Indoor Direct Vent	2.5	85° to 140° F	0.26/0.40	3.4	5.1	6.8	3/4	3/4	27-1/2	18-1/2	9-3/4	2" or 3" PVC 2-Pipe	82	0.91
RUTGH-68XLN-2	11,000- 120,000	Outdoor	2.5	85° to 140° F	0.26/0.40	3.4	5.1	6.8	3/4	3/4	27-1/2	18-1/2	9-3/4	N/A	82	0.91

*Based on simultaneous showers using 2.5 GPM flow rate pre-mixed with cold water line. Flow rates vary depending on temperature of incoming cold water and water heater set temperature. Refer to flow rate curves for accurate sizing.

Uniform Energy Factor and Energy Factor based on Department of Energy (D.O.E.) requirements.

All models are available in Natural Gas and Propane (LP). For Propane replace the N with P when ordering. SCAQMD 1146.2 compliant.

Factory set maximum temperature is 120° F. See Use and Care Manual for setting.

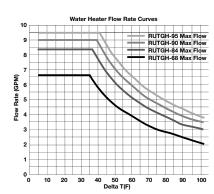
Consult factory for information on sizing the application.

Vent Termination Kits are required for Direct Vent models. Contact your distributor for details.

Proper gas pressure must be ensured to supply tankless gas water heaters – up to 199,900 BTU/h for RUTGH-95 models, up to 180,000 BTU/h for RUTGH-90 models, up to 157,000 BTU/h for RUTGH-84 models, up to 120,000 BTU/h for RUTGH-68 models. (Consult your gas supplier)

	Temperature Rise (° F)								
Model Number	35°	45°	50°	60°	67°	70°	80°	90°	100°
RUTGH-95 Water Flow (GPM)	9.5	8.5	7.7	6.4	5.7	5.5	4.8	4.3	3.8
RUTGH-90 Water Flow (GPM)	9.0	7.7	6.9	5.8	5.2	4.9	4.3	3.8	3.5
RUTGH-84 Water Flow (GPM)	8.4	6.7	6.0	5.0	4.6	4.3	3.8	3.3	3.0
RUTGH-68 Water Flow (GPM)	6.6	5.1	4.6	3.8	3.4	3.3	2.9	2.6	2.3

Above estimates are for sizing purposes only.

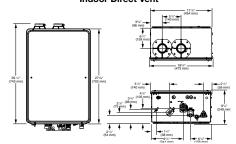


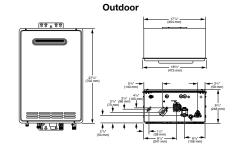
Maximum Vent Length (intake/outlet):

NUMBER OF 90° ELBOWS	MAXIMUM LENGTH OF 2" STRAIGHT PIPE*	MAXIMUM LENGTH OF 3" STRAIGHT PIPE
0	60 ft.	150.0 ft.
1	57 ft.	148.5 ft.
2	54 ft.	147.0 ft.
3	51 ft.	145.5 ft.
4	48 ft.	144.0 ft.
5	45 ft.	142.5 ft.
6	42 ft.	141.0 ft.

*Dip switch setting change required to achieve 60 ft. maximum vent length on 2" straight pipe. Max length for 2" straight pipe is 22 ft. with factory default settings.

Indoor Direct Vent





Parts and Accessories

Venting & terminations – 2" or 3" PVC, recess boxes, pipe covers, extra remote controls, EZ-Link™ cable, manifolds and cables, service valve kits, service parts, flush kits, recirculation pump kits and AllClear™ water treatment system. For more information on Tankless parts and accessories, see the Parts and Accessories Catalog or call 866-720-2076.

In keeping with its policy of continuous progress and product improvement, Ruud reserves the right to make changes without notice.

Ruud Water Heating • 1115 Northmeadow Parkway, Suite 100, Roswell, Georgia 30076 • www.ruud.com