

RELY ON RUUD.™

SUBMITTAL COVER SHEET

PROJECT NAME	
LOCATION	
ARCHITECT	
ENGINEER	
CONTRACTOR	
SUBMITTED BY	DATE
	UNIT SUMMARY
Quantity	
Unit Designation	
Model No.	
Total Cooling	
Sensible Cooling	
Air Ent. Evaporator	
Air Lvg. Evaporator	
Heating Input	
Heating Output	
CFM/ESP	
EER/SEER	
Electrical	
Minimum Ampacity	
MinMax. Breaker	
Net Unit Weight	
Accessory	
Catalog Form Number	
ACCESSORIES:	NOTES:

SUBMITTAL SHEET FOR RH1V 2 TO 5 NOMINAL TON [7.3 TO 17.6 kW] AIR HANDLERS

JOB NAME	LOCATION	LOCATION			
CONTRACTOR	ORDER NO	ORDER NO			
ENGINEER	SUBMITTED FOR	☐ APPROVAL	□ RECORD		
DATE	OUTDOOR UNIT MO	OUTDOOR UNIT MODEL NO			
MODEL NO.	INDOOR COIL MOD	INDOOR COIL MODEL NO			

UNIT DATA

COOLING PERFORMANCE

TOTAL CAPACITY* MBH [kW]	
SENSIBLE CAPACITY* MBH [kW]	
OUTDOOR DESIGN TEMP °F [°C] DB	
TOTAL SUPPLY AIR CFM [L/s]	
TEMP. OF AIR ENTERING EVAPORATOR COIL °F [°C] DB	
°F [°C] WB	
POWER INPUT REQUIREMENT kW (*uses blower motor heat)	

HEATING PERFORMANCE

TOTAL CAPACITY* MBH [kW]
OUTDOOR DESIGN TEMP
TEMP. OF AIR ENTERING EVAPORATOR COIL °F [°C] DB
ELECTRIC HEAT CAPACITY kW
POWER INPUT REQUIREMENT kW (*uses blower motor heat)

SUPPLY AIR BLOWER PERFORMANCE

TOTAL AIR SUPPLY CFM [L/s]
TOTAL RESISTANCE EXTERNAL TO UNITIWG
BLOWER SPEED RPM
POWER OUTPUT REQUIREMENT BHP
MOTOR RATING HP [W]
POWER INPUT REQUIREMENT kW

ELECTRICAL DATA

POWER SUPPLY	_ Hz
TOTAL UNIT AMPACITYA	MPS
MINIMUM WIRE SIZE	AWG
MAXIMUM OVERCURRENT DEVICE FUSES/HACR BREAKER A	MPS

CLEARANCES

SERVICE ACCESS FRONT 24" [609.6 mm]

FEATURES FOR RH1V

- Includes an energy efficient ECM® Motor, which in most applications, enhances the SEER rating of the outdoor unit. It also slowly ramps its speed up for quiet operation and enhanced customer satisfaction.
- Versatile 4-way convertible design for upflow, downflow, horizontal left and horizontal right applications.
- Nominal airflow up to 1.0" external static pressure.
- Factory-installed indoor coil.
- Sturdy cabinet construction with 1.0 inch [25.4 mm] of foil faced insulation for excellent sound and insulating characteristics.
- Field-installed auxiliary electric heater kits provide exact heat for indoor comfort. Kits include circuit breakers which meet U.L. and cUL requirements for service disconnect.
- Dip switch settings for selectable, customized cooling airflow over a wide variety of applications.
- On-demand dehumidification terminal that adjusts airflow to help control humidity for unsurpassed comfort in cooling mode.
- External filter required.
- Evaporator coil is constructed of aluminum fins bonded to internally grooved aluminum tubing.

[] Designates Metric Conversions

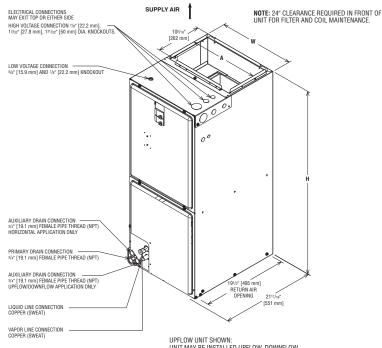






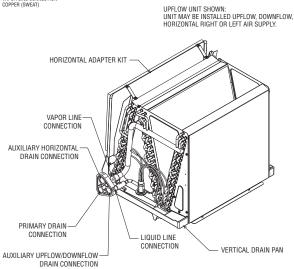


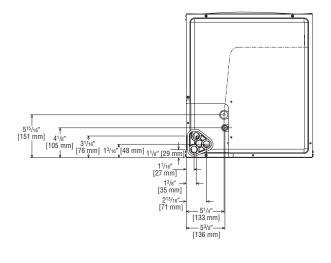




Return Air Opening Dimensions

Model Cabinet Size	Return Air Opening Width (Inches)	Return Air Opening Depth/Length (Inches)		
17	15 ⁷ /8	193/4		
21	193/8	193/4		
24	227/8	193/4		





- [] Designates Metric Conversions
- () Designates Unit with Double Coil Cabinet

Unit Dimensions & Weights

Model Size		t Connections n.) [mm] ID	Unit - Width	Unit Height	Supply Duct		Flow m.) [L/s]	Unit Weight/Shipping Weight (Lbs.) [kg]			
RH1V	Liquid	Vapor	"W" In. [mm]	"H" In. [mm]				"A" In. [mm]	Lo	Hi	Unit With Coil (Max. KW)
2417ST	3/8 [9.53]	3/4 [19.05]	171/2 [445]	421/2 [1080]	16 [406]	600 [283]	800 [378]	82/96 [37/44]			
3617ST	3/8 [9.53]	3/4 [19.05]	171/2 [445]	421/2 [1080]	16 [406]	1000 [472]	1200 [566]	90/104 [41/47]			
3621HT	3/8 [9.53]	7/8 [22.23]	21 [533]	57 [1448]	191/2 [495]	1000 [472]	1200 [566]	135/147 [61/67]			
3621MT	3/8 [9.53]	7/8 [22.23]	21 [533]	501/2 [1282]	191/2 [495]	1000 [472]	1200 [566]	126/142 [57/64]			
4821MT	3/8 [9.53]	7/8 [22.23]	21 [533]	57 [1448]	191/2 [495]	1400 [661]	1600 [755]	141/153 [64/69]			
4821ST	3/8 [9.53]	7/8 [22.23]	21 [533]	501/2 [1282]	191/2 [495]	1400 [661]	1600 [755]	130/146 [59/66]			
4824ST	3/8 [9.53]	⁷ /8 [22.23]	241/2 [622]	501/2 [1282]	23 [584]	1600 [755]	_	142/160 [64/72]			
6021ST	3/8 [9.53]	7/8 [22.23]	21 [533]	57 [1448]	191/2 [495]	1600 [755]	1725 [814]	136/148 [62/67]			
6024ST	3/8 [9.53]	7/8 [22.23]	241/2 [622]	55 ¹ / ₂ [1410]	23 [584]	_	1800 [850]	162/179 [73/81]			

Before proceeding with installation, refer to installation instructions packaged with each model, as well as complying with all Federal, State, Provincial, and Local codes, regulations, and practices.

Rheem Sales Company, Inc. P.O. Box 17010, Fort Smith, AR 72917

"In keeping with its policy of continuous progress and product improvement, Rheem reserves the right to make changes without notice."

PRINTED IN U.S.A. 7-15 QG FORM NO. X33-1559